

Ebook Code: REAU6018



Book 1 For 5 - 8 yr olds

Life Fit

Activities to foster an active lifestyle.



Written by Tony Abbotts & Paul Larkin. Illustrated by Melinda Parker. Edited by Kylie Lowson. © Ready-Ed Publications - 2000.

Published by Ready-Ed Publications (2000) P.O. Box 276 Greenwood W.A. 6024

COPYRIGHT NOTICE

Permission is granted for the purchaser to photocopy sufficient copies for non-commercial educational purposes. However, this permission is not transferable and applies only to the purchasing individual or institution.

ISBN 1 86397 345 1

Contents

	Warm-ups/Warm-downs/Stretches 5 - 8
Curriculum Focus: Fun Ru	ins
Currentum Focus. Fun Ru	Fartlek 9
	Rebound Run
	Staircase Run
	Snake Run 12
	Boomerang Run
	Doomerang Run
Curriculum Focus: Obstac	le Courses
	Obstacle Course 1.114
	Obstacle Course 1.2
	Obstacle Course 1.3
	Obstacle Course 1.4
	Obstacle Course 1.5
Coming to the Earner Down of	
Curriculum Focus: Parach	
	Trap the Flies
	Big Bad Wolf 20
	Mexican Jumping Beans
	Lift Off23
Curriculum Focus: Relays	
	Base Run Relay24
	Heads and Tails25
	Soccer Dribble Relay26
	Hoop Stack Relay27
	Ball Roll Relay
Curriculum Focus: Aerobio	
	Aerobics 1.1
	Aerobics 1.230
	Aerobics 1.3
	Aerobics 1.4
	Aerobics 1.5
Curriculum Focus: Partner Activities	
Curriculum Focus. Farme	Body Tag34
	Reverse Tag
	Leap the Barrow
	Musical Pairs
	Bee Tag
	Dec 1ag
Curriculum Focus: Vigoro	
	Start Your Engines39
	Follow the Leader40
	Eat the Fish41
	Tag Snag
	Head for the Hoops43
Curriculum Focus: Circuit	
Carricaiam Pocas, Circuit	Seneral Circuit (a)44
	General Circuit (b)
	Lower Body Circuit (a)
	Lower Body Circuit (a)
	Torso Circuit (a)
	Torso Circuit (b)
	Upper Body Circuit (a)50
	Upper Body Circuit (a)51
	Hoop Circuit

Curriculum Focus: Obstacle Courses Obstacle Course 1.3

Stage 1 (5-8 yr olds)

Outcome:

Children go through a number of simple activities and develop their skill and fitness levels.

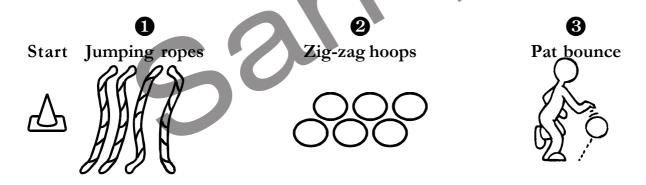
Equipment:

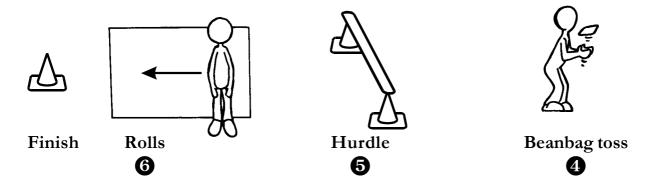
4 witches hats, 1 stick, 6 hoops, 4 skipping ropes, 2 small rubber balls, 2 beanbags, 1 mat.

Activity:

This is a simple 6-station course where children follow each other through at 3-5 second intervals and, when finished, complete the course in reverse.

Station ① Skipping ropes are set out about 30 cm apart in 'wiggles', students jump over each rope. Station ② Run through the zig-zag hoops, 1 foot in each hoop. Station ③ Pat bounce the ball 5 times. Station ④ Toss the beanbag in the air and catch 5 times. Station ⑤ The stick rests on two hats for the children to hurdle. Station ⑥ Roll across the mat.





Curriculum Focus: Obstacle Courses Obstacle Course 1.4 Stage 1 (5-8 yr olds)

Outcome:

Children enjoy making the obstacles in an obstacle course as well as going through the course.

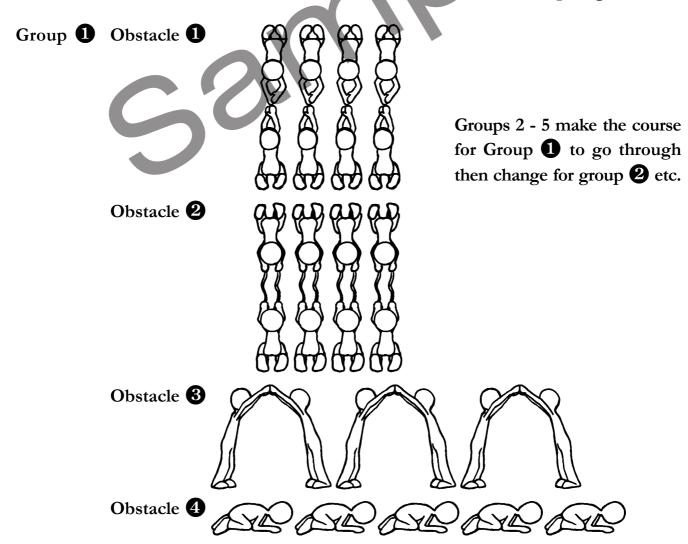
Equipment:

8 - 10 skipping ropes.

Activity:

Children are put into 5 groups. Groups 2, 3, 4 and 5 will make 4 different obstacles for group 1 to go through, then group 2 has a turn and so on, so that 4 groups always make the obstacles. After each group goes through the course they can turn around and go back again.

Obstacle ① Children kneel down in pairs facing each other and open and close their arms to make 'snapping crocs'. Obstacle ② In pairs use ropes to make 'wiggling snakes'. Obstacle ③ In pairs make arches for others to run under. Obstacle ④ Kneel down and crouch to make a leap-frog line.



Ready-Ed Publications Page 17

Stage 1 (5-8 yr olds)

Outcome:

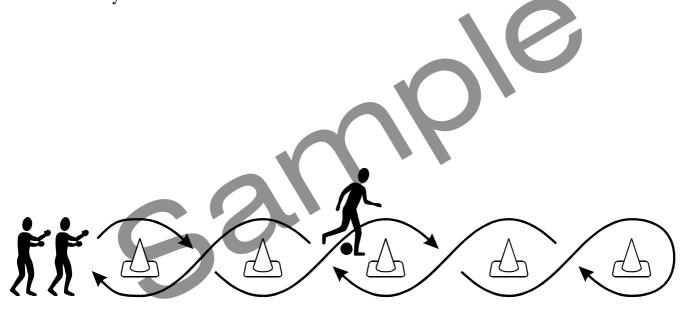
Children develop foot-eye coordination.

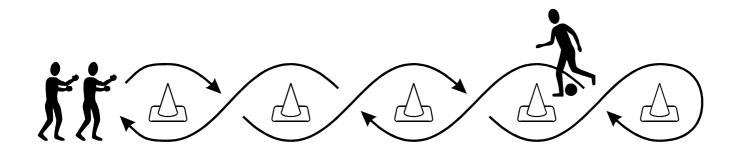
Equipment:

5 witches hats and 1 ball per team.

Activity:

In teams of 6 the children line up behind the witches hats and take it in turns to dribble the ball with their feet in and out of the hats up and down the line. Increase difficulty by making the children alternate left and right feet, use the left foot only, use the right foot only or use the outside of the foot only.





Page 26 Ready-Ed Publications

Stage 1 (5-8 yr olds)

Outcome:

Children perform fundamental movement skills using equipment provided.

Equipment:

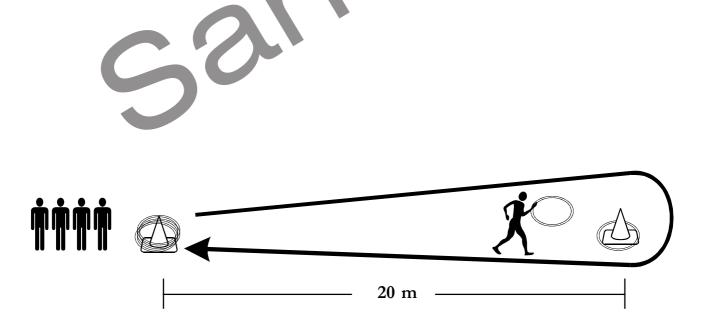
6 hoops and 2 witches hats per team.

Activity:

In teams of six the children line up behind one of the witches hats, which has the 6 hoops placed over it. The other witches hat is placed 20 metres away.

On "go" the first child in each team picks up a hoop, runs and places it on the other hat then runs back to tag the second child, who takes a hoop out, and so on until all the hoops are on the other hat.

The relay can be extended by then having each team return the hoops one at a time to the first hat.



Ready-Ed Publications Page 27